Premier Elite Power Supplies

Energy efficient switch mode power supplies with universal voltage input for use around the world.

Product Name	Part Code	Description
Premier Elite PSU200	HAA-0001	Energy Efficient 2.5A Switch Mode Power Supply
Premier Elite PSU200XP	CCJ-0011	Energy Efficient 2.5A Switch Mode Power Supply with Premier Elite 8XP Expander

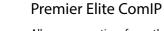
Communicator Modules

Texecom's range of interchangeable Premier Elite Communicators offer a variety of protocols, interface formats & multi-path transmission routes to fulfil any signalling requirement.



Premier Elite Com300

Plug-on multi-protocol digital communicator/ 300-baud modem. Enables full upload/download & system programming diagnostics.



Allows connection from the Premier Elite Series control panels to a Local or Wide Area Network (LAN/ WAN). This allows alarms to be signalled over an IP network to an alarm receiving centre via Texecom's Montex Software.



Texecom Connect SmartCom

Texecom Connect ethernet and WiFi communicator

Texecom Connect App

Premier Elite Com2400

Premier Elite ComGSM

diagnostics.

Plug-on multi-protocol digital communicator/

2400-baud modem enabling SMS text messaging.

Enables full upload/download & system programming

Provides SMS text messaging for communication of

alarm events, remote control & remote diagnostics.

control your security directly from your






Premier Elite Software

Premier Elite systems are easy to control, commission, diagnose and maintain with a comprehensive suite of software tools available. Offering a complete range of solutions including upload/download, systems diagnostics, remote maintenance and alarm monitoring.





Premier Elite Series

Communicating Control Panels

A complete range of commercial grade, expandable, communicating control panels featuring integration compatibility with leading access control, CCTV, home automation and managed alarm-signaling providers. Each Premier Elite control panel shares the same programming platform and peripheral devices, ensuring instant product familiarity across the range.

Premier Elite 24

8 Zones Expandable To 24 2 Areas 25 User Codes 500 Event Log Time & Date Stamped Plug-on Digimodems Available in Polymer Housing (G2)



Premier Elite 48

8 Zones Expandable To 48 4 Areas 50 User Codes 500 Event Log Time & Date Stamped Plug-on Digimodems



Premier Elite 88

8 Zones Expandable To 88 8 Areas 100 User Codes 1000 Event Log Time & Date Stamped Plug-on Digimodems











Premier Elite 168

- 8 Zones Expandable To 168
- 16 Areas
- 200 User Codes 2000 Event Log Time & Date Stamped Plug-on Digimodems

Premier Elite 640


Expandable To 640 Zones 64 Areas 1000 User Codes 5000 Event Log Time & Date Stamped Plug-on Digimodems



Premier Elite 64-W/64-W LIVE

32 Wireless Zones Expandable To 64 4 Areas 50 User Codes Ricochet mesh technology





www.texe.com

Premier Elite Systems

Premier Elite systems range from small residential applications to large-scale enterprise level solutions. Offering a choice of system size, housing type and offering both wired and wireless connectivity, there is a Premier Elite control panel to suit any application.

	Max Zones Expanded	Max Wireless Zones Expanded	Hard-	wired	Wireless	Areas	Max Keypads	User Codes
		RICOCHET	Metal	Polymer	Polymer			
	24	16	8 0	8 0	-	2	4	25
Panels	48	32	8 0	8 0	-	4	4	50
Control	64	64	-	-	4 32	4	4	50
r Elite (88	64	8 0	-	-	8	8	100
Premier Elite Control Panels	168	128	8 0	-	-	16	16	200
	640	512	0 0	-	-	64	64	1000

Product Name	Description
Premier Elite 24	Wired Control Panel With 8 Zones Expandable to 24
Premier Elite 48	Wired Control Panel With 8 Zones Expandable to 48
Premier Elite 88	Wired Control Panel With 8 Zones Expandable to 88
Premier Elite 168	Wired Control Panel With 8 Zones Expandable to 168
Premier Elite 640	Wired Control Panel With 8 Zones Expandable to 640
Premier Elite 64-W	Wireless Control Panel Expandable to 64 Wireless Zones
Premier Elite 64-W LIVE	Self Contained Wireless Control Panel Expandable to 64 Wireless Zones

Onboard Wired Zones

Onboard Wireless Zones

Premier Elite Interfaces

Experience nothing but the best in interface design. Featuring a choice of wireless control, LCD keypads with stunning flush and surface mount metal housings, and smartphone connectivity; there is an interface solution to meet any requirement.

Wireless	LCD	Surface M

Product Name	Part Code	Description	
Premier Elite SmartKey	GCC-0001	Wireless Iconic K	
Premier LCD/LCDL	DBA-0173/DBB-0090	Remote Keypad	
Premier LCDP/LCDLP	DBC-0199/DBD-0167	Remote Keypad	
Premier Elite LCDLP	DBD-0168	Remote Keypad	
Premier Elite LCDLP-W	GCE-0001	Wireless Remote	
Premier Elite Flush Mount Keypad/ Surface Mount Keypad	Contact Sales	Large Blue LCD v Diamond White,	

Premier Elite Expansion

A range of wired and wireless expansion modules is available, offering scalability and flexibility to any system design.

Wired Zone	Wireless Zone

Product Name	Part Code	Description
Premier Elite 8XP	CCB-0001	Wired 8 Zone Expander
Premier Elite 8XP-W	GCD-0001	Wireless 8 Zone Expander
Premier Elite 32XP-W	GCA-0001	Wireless 32 Zone Expander
Premier Elite OP16	CCF-0001	Remote Output Expander with 16 Additional Outputs
Premier Elite RM8	CCK-0001	Relay Module with 8 Relay Outputs





- e Keypad with Large Blue LCD with Iconic Keys
- with Built-In Proximity Tag Reader. Polished Chrome, Satin Chrome, , Polished Brass, Gunmetal and Diamond Black Finishes Available

